

Total Organic Carbon Analyzer





Global Standard for TOC Analyzers

Combustion Catalytic Oxidation/NDIR Detection Method TOC Analyzers with a User-Friendly Design

TOC-V series, the world's top seller, has evolved.

• Easy-to-operate keyboard and easy-to-read TFT color LCD screen (standalone model)

Output of measurement data to USB memory sticks or conventional PC printer (standalone model)

•A wealth of options, including sea water sample measurement and compatibility with small samples volumes

• Space-saving and energy-saving design

A Full Range of Models and Options Provide Total Solutions to Suit Your Application

Select from PC models, convenient for processing measurement data, and user-friendly standalone models

•Add options to measure everything from solid samples to gas samples

•TN measurement is also possible with the addition of the TN unit

CONTENTS

4 The Utility of Shimadzu 11 Space-Saving and Energy-Saving Design, TOC Analyzers 6 Features

7 Flow Line Diagrams

- Other Functions and Features
 - 12 ASI-L Autosampler and OCT-L 8-Port Sampler 15 Specifications
 - 13 TNM-L Total Nitrogen Unit and SSM-5000A Solid Sample Combustion Unit
- 14 Compatibility of Options and Special Accessories
- 16 External Dimensions Diagrams

8 PC-Controlled Models 10 Standalone Models



ASI-L

TOC-LIE HOMAGEN

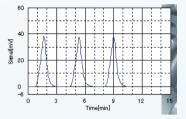


Process Control

Effluent treatment process control

Processes (Plating, etching, washing, water-based cutting) Ultrapure water recycling and

re-purification processes





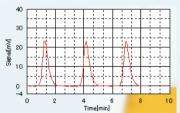
Example of TOC Measurement of Nickel Plating Solution

Analysis instrument: TOC-LCPH Measurement method: TOC measurement of Nickel Plating Solution, thousand fold dilution with pure water (TOC measurement(NPOC measurement) with sample acidification and sparging) Measurement results: TOC = 12.80 mg/L (C.V. = 0.22 %) (before dilution TOC = 1.280 %)

40.00

Quality Control

Drinking water Aluminum foil Electronic components Water supply equipment Raw materials (Sulfuric acid, aqueous ammonia, hydrogen peroxide solution, etc.)



Example of TN Measurement of Ammonium Sulfate Aqueous Solution

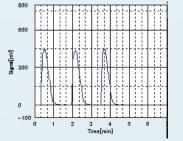
Analysis instrument: TOC-LCPH + TNM-L Measurement method: TN measurement of Ammonium Sulfate Aqueous Solution, prepared nitrogen concentration = 10 mg/L Measurement results: TN = 9.91 mg/L (C.V. = 0.30 %)

Shimadzu TOC Utilized in a



Global environment and eutrophication River water, lakes and marshes, underground water, sea water, soil, sludge, sediments, etc.

Biodegradable plastics and cement secondary products



Example of TC (Total Carbon) Measurement of Poultry Manure Compost

Analysis instrument: TOC-LCPH + SSM-5000A (980 °C electric furnace) Measurement method: direct TC measurement of commercially available poultry manure compost, pulverized with a mortar Measurement results: TC = 21.26 %C (C.V. = 2.98 %)

4

Water **Quality Control**

Tap water (Drinking water, raw water)

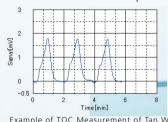
Ultrapure water

(Ultrapure water used in semiconductor manufacturing, Liquid Crystal manufacturing, pharmaceutical manufacturing, and nuclear power generation, as well as used ultrapure water)

Effluent

(Industrial effluent, water treatment effluent, etc.)

Pool water, spa water, bath water, boiler water, water from industrial processes



Example of TOC Measurement of Tap Water

0

Analysis instrument: TOC-LCPH Measurement method: TOC measurement (NPOC measurement) with sample acidification and sparging Measurement results: TOC = 932 μ g/L (C.V. = 0.72 %)

Analyzer Variety of Fields

Initial Display

TOC-L

1 SHIMADZU

Pharmaceutical Manufacturing

Pharmaceutical water control

Evaluation of cleaning effectiveness (Cleaning validation)

5		1.1	1.1	1.1	
4					
₹ ³					
Signal(mV) s					
1	\square		Λ	Λ	
0 -0.4			Y.		
	0 3		5	9 1	2 15

Example of TOC Measurement of Purified Water

Analysis instrument: TOC-LCPH Measurement method: TOC measurement (NPOC measurement) with sample acidification and sparging Measurement results: TOC = 63.3 μ g/L (C.V. = 2.05 %)



Shimadzu 680 °C Combustion Catalytic Oxidation/ NDIR Detection Method

Measurement System Combining Experience and Reliability

Features

The most important feature of a TOC analyzer is its ability to efficiently oxidize not only easily decomposed, low molecular weight organic compounds, but also hard-to-decompose insoluble and macromolecular organic compounds. The 680 °C combustion catalytic oxidation method, developed by Shimadzu and now used worldwide, can efficiently analyze all organic compounds.

- Extremely wide measurement range from 4 μ g/L to 30,000 mg/L, applicable to everything from ultrapure water to highly contaminated water (TOC-LCSH/CPH)
 - Capable of TC, IC, TOC (= TC-IC), and NPOC measurement; options enable POC (volatile organic carbon), TOC via POC + NPOC, and even TN (total nitrogen) measurements
 - The blank check function evaluates system blanks by measuring ultrapure water processed automatically within the instrument
 - The automatic dilution function enables measurements up to 30,000 mg/L

Reliable sample injection system

- · Automatic sample acidification and sparging
- The automatic dilution function reduces sample salinity, acidity, and alkalinity, significantly extending the period of use of catalysts and combustion tubes (The period of use depends on the sample and measurement conditions.)
- Stat or priority samples can be added at anytime to the analysis schedule without interrupting
 operation even when an autosampler is used

Select from 4 models to suit your application

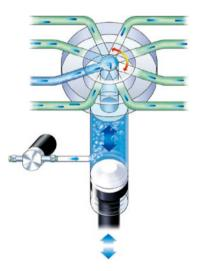
- · LCD and keyboard-equipped standalone models, and PC-controlled models
- High-sensitivity model with a detection limit of 4 μ g/L, suitable for a variety of applications including pure water measurements, as well as a standard model designed with cost/performance in mind
- Suitable for aqueous samples, as well as gas and solid samples (with manual injection kit and solid sample combustion unit)
- Compressed air can be used as the carrier gas (with carrier gas purification kit)
- Compatible with small sample volumes (with optional kit)
- Sea water samples can be continuously measured with minimal maintenance (with combustion tubes for high salt samples)



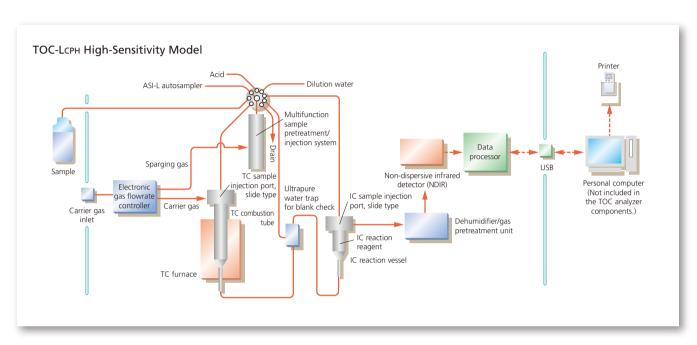
TOC-LCSH/CSN Standalone Model

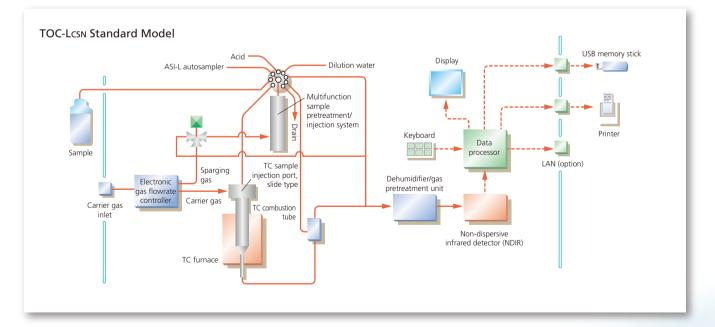


TOC-LCPH/CPN PC-Controlled Model



Multifunction Sample Pretreatment Injection System

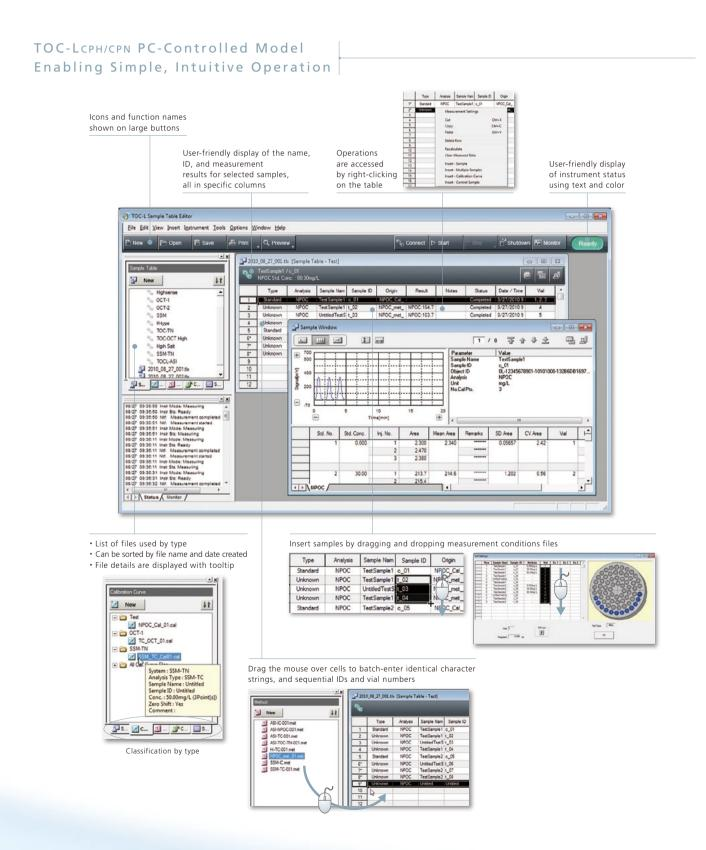






Flow Line Diagrams

Software Features Intuitive Operability and a Wealth of Functions



TOC-LCPH/CPN PC-Controlled Model Convenient Functionality Supports Your Analysis Work

Addition of samples during continuous measurement

Samples can be inserted during continuous measurement by an autosampler.

New: [1]	00											
10-C 01.ml		Tate	Analysis	Sample Nam	Sample IC	Organ	Feed.	Nates	244	Date / Time	W.	1
ADIMPOC-001-mat	1	Darderd	MACC.	Tenleratel	1.0	NOC CH.		-	Completed	8-25/2010 5	1.2.3	1
(0-1C-01/w	2	Unionit	NVCC	Textlargiel	1.60	NPCC red.	APOC 164.7		Campioned	8/27/2010 5		
1 TOC 714 001.mat	3	Unterent	NIDC	United Text	1,00	hPSC.md.			Gengland	6-27-2010-8		
-001.mat	4	(Jakopen)	NPOC	Testlargiel	1.04	NPCC.M.	NFOC 16k5		Completed	8/27/2010 8		
na Stave		Barded	NPOC -	Teslegial	1.11	N/OC_C/			Autol		7.4.9	
et all	5	Unknown	NPOC	UnitedText	1.16	NPCC put.	NOC 6 88		Hen.eg		18	
	7	United	MPOC	Testilerated		NPOC./H			Delived		11	
	r	Unicourt	NVCC	Testianpiel	1,0	NPOC.md.			Defred		ų	
	1	D ₂				-	-		1		_	
	12	-										

Creation of schedule files

The measurement of multiple samples, configured by measurement condition and vial number, can be registered as a schedule file. This provides support for routine measurements.

11							8	d
2 Control NPOC Unsted Unsted Sch_NPOC_ 0 3 Control NPOC Unsted Unsted Sch_NPOC_ 0 4 Unknown NPOC Unsted Unsted NPOC_met_ 0 5 Unknown NPOC Unsted Unsted NPOC_met_ 0 6 Unknown NPOC Unsted Unsted NPOC_met_ 0 7		Туре	Analysis	Sample Nam	Sample ID	Origin	Vial	
3 Centrol NPOC Untitled Untitled Sch_NPOC_ 0 4 Unknown NPOC Untitled Untitled NPOC_met_ 0 5 Unknown NPOC Untitled Untitled NPOC_met_ 0 6 Unknown NPOC Untitled Untitled NPOC_met_ 0 7 8 9 9 9 9 9 10 11 10 <t< td=""><td>1</td><td>Control</td><td>NPOC</td><td>Untitled</td><td>Untitled</td><td>Sch_NPOC_</td><td>0</td><td>1</td></t<>	1	Control	NPOC	Untitled	Untitled	Sch_NPOC_	0	1
4 Unknown NPOC Untitled Untitled NPOC_met_ 0 5 Unknown NPOC Untitled Untitled NPOC_met_ 0 6 Unknown NPOC Untitled Untitled NPOC_met_ 0 7	2	Control	NPOC	Untitled	Untitled	Sch_NPOC_	0	1
5 Unknown NPOC Untitled Untitled NPOC_met_ 0 6 Unknown NPOC Untitled Untitled NPOC_met_ 0 7 <td>3</td> <td>Control</td> <td>NPOC</td> <td>Untitled</td> <td>Untitled</td> <td>Sch_NPOC_</td> <td>0</td> <td>1</td>	3	Control	NPOC	Untitled	Untitled	Sch_NPOC_	0	1
6 Unknown NPOC Untitled Untitled NPOC_met_ 0 7 8 9 10 11	4	Unknown	NPOC	Untitled	Untitled	NPOC_met_	0	1
7 8 9 10 11	5	Unknown	NPOC	Untitled	Untitled	NPOC_met_	0	1
8 9 9 10 10 11 1 1 1 1 1 1 1 1 1 1 1 1 1	6	Unknown	NPOC	Untitled	Untitled	NPOC_met_	0	1
9 10 11	7							1
10	8			and out of	1.			
11	9							1
	10							
12	11							
	12							1

Input/output of text files

Measurement results can be output as text files, which can be loaded by Excel and other applications.

In addition, text files can be loaded as measurement schedules.

USB connectivity

A USB interface is used for connecting the PC and TOC analyzer.

Accuracy control function

For accuracy control, samples can be inserted into a measurement schedule. If the measurement results fall outside of the configured range, re-measurement and other procedures can be performed automatically.

Selection of samples for report output

In addition to outputting batch reports on all samples in a table, reports can also be output for specified samples.

Runtime report output

Sequential reports can be output automatically, each time a sample measurement is completed.

21CFR Part11 compatibility

The system provides user authentication with ID and password, and can log the operational history.

In addition, in combination with Shimadzu CLASS-Agent software (sold separately), it is possible to consolidate measurement results in a database.

Recommended PC Specifications

Models	DOS/V Compatible Models
OS	Windows XP Professional (32bit version) Windows 7 Professional (32bit version) Windows 7 Professional (64bit version)
CPU	 GHz min. (Windows XP (32bit version)) GHz min. (Windows 7 (32bit version)) GHz min. (Windows 7 (64bit version))
Memory	1 GB min. (Windows XP) 2 GB min. (Windows 7 (32bit version)) 4 GB min. (Windows 7 (64bit version))
HDD	40 GB min.
Monitor	1,024 × 768 pixels min.
Other	DVD drive, USB terminals



Standalone Model with a TFT Color LCD Screen Providing Outstanding Visibility

TOC-LCSH/CSN Standalone Model

Color screen and keyboard

Easy-to-read TFT (Thin Film Transistor) color LCD screen and keyboard designed with simplicity and user-friendliness in mind.





Keyboard

Data output to USB memory stick

Measurement results can be output in CSV format to a USB memory stick.



Use a general-purpose USB printer

To use a PC printer or portable thermal printer, simply connect it to the USB terminal on the back of the instrument.









10. 10. 10. 10.	A.L. 1	
100 NO 101 101 101 100		
· 1=	Peak Profile	1004
* TURNAL		

Data output from LAN port (optional)

A LAN terminal is provided on the back of the instrument, enabling output of measurement data via LAN.

Space-Saving and Energy-Saving Design

Space-Saving Design

The width of the instrument is 20 % less in comparison with conventional Shimadzu models. This enables more effective use of laboratory space. The instrument width is unchanged even when the TN unit is added.



Energy-Saving Design



This product conforms to Shimadzu's Eco-labeled designation. Energy consumption has been reduced by 36 % (100 V) and 43 % (200 V) in comparison with conventional Shimadzu models. (Assuming 8 hours operation/day × 5 days/week)

Other Functions and Features

Common to PC-Controlled Model and Standalone Model

Automatic setting of optimal measurement conditions

When the standard solution concentration for creating the calibration curve is set, the optimal measurement conditions are displayed. Detailed calibration curve information can easily be referenced when setting the measurement conditions.

Automatic selection of the optimal calibration curve

Up to three calibration curves can be set for sample measurements. From these, the optimal calibration curve is selected for the sample.

Automatic changing of conditions and re-measurement of out-of-range samples

If the sample peak exceeds the calibration curve range, measurement conditions, such as dilution rate and injection volume, are automatically changed, and the measurement is repeated. Automatic exclusion of anomalous values and re-calculation at repeated measurements

The mean value, standard deviation, and coefficient of variation are displayed and printed for repeated analyses. Anomalous values can be automatically eliminated and re-calculated.

Automatic sleep/restart

After operations are completed and a certain amount of time has elapsed, the system automatically enters sleep mode. It can be set to automatically restart at a certain time.

* PC software is included as standard with the standalone models. Adding a PC and communication cable allows the operator to use the software on standalone models.



Options for Configuring an Automatic Measurement System

ASI-L Autosampler Even More Functionality and Convenience, Enabling Samples to Be Added During Continuous Measurement

Features

Select from three vial types with different capacities to suit your application.

Combination of vial capacity and number of vials

- 9 mL vials × 93
- 24 mL vials × 93
- 40 mL vials × 68

Two types of ASI-L units are available, one for 24 mL vials and the other for 9 mL and 40 mL vials.

Optional magnetic stirrers agitate the sample in the vials to prevent the settling of suspended solids. Magnetic stirrers are installed at the measurement position and subsequent measurement position to thoroughly agitate the samples prior to measurement.



(Vials for 24mL and 40 mL are available. If 24 mL vials are used, vials No. 1 to No. 85 of the 93 total vials can be stirred.)

OCT-L 8-Port Sampler The Bridge to Ultra-Simplified Automatic Measurement

Features

Easy-to-use autosampler does not require special vials.

Water sample can be measured directly in the collection bottles and thus do not need to be transferred to specific size autosampler vials required with other systems.

- Up to 8 samples can be measured with a single OCT-L unit.
 - Up to 16 samples can be measured by adding a second OCT-L.
- Commercially available stirrers can be used. (Stirrers are sold separately.)
- Samples can be added during continuous measurement.



Greater Functionality Thanks to a Wealth of Options

TNM-L TN (Total Nitrogen) Unit Perform Simultaneous TOC and TN Measurements

Features

720 °C catalytic thermal decomposition/chemiluminescence methods are adopted for TN measurement.

There is no interference from metallic ions or bromine in sea water.

E Measurements over a wide range with a detection limit of 5 μ g/L for TOC-LC+H to an upper limit of 10,000 mg/L.

(In the case of simultaneous TOC/TN measurement, TOC analysis using high-sensitivity catalysts is impossible. TN measurement is not possible in combination with the SSM-5000A.)

SSM-5000A Solid Sample Combustion Unit Capable of TOC Measurements in Solid Samples

Features

Measurement of maximum 1 g samples with up to 30 mg carbon content reduces weighing errors, and errors due to uneven distribution of the sample carbon content.

(The SSM-5000A cannot measure sea water samples and sea bottom sediment samples containing much salt.)


Measurement of inorganic carbon (carbonate) in solid samples.

(TN measurement is not available with the SSM-5000A.)

- Measurement of aqueous samples containing large quantities of suspended substances.
- Simply change the onscreen settings to switch between aqueous sample measurement with the TOC-L, and solid sample measurement using the SSM-5000A.



In addition to aqueous samples, carbon measurements can also be performed on soil, sludge, sedimentation, and other solid samples. By swabbing, the carbon in attached residues can be measured for cleaning validation.









Compatibility of Options and Special Accessories

 \bigcirc : Compatible, -: Not compatible

Туре		Name	TOC-Lcsh/срн	TOC-LCSN/CPN	Explanation
Options	ASI-L*1	Accessories for 9mL vial 638-92306-03	0	0	
	autosampler	9 mL vial (100 pcs.) 638-53096	0	0	
	638-93195-02 (for 24 mL vial)	Accessories for 24mL vial 638-92306-01	0	0	
	638-93195-04 (for 9 mL /	24 mL vial (100 pcs.)	0	0	_
	40 mL vial)	638-41462 24 mL vial septum (100 pcs.) 038-00165-61	0	0	See page 12. Vial sets do not include vials. Please purchase separately.
		24 mL vial cap (100 pcs.) 638-20074-01	0	0	_
		Accessories for 40mL vial 638-92306-02	0	0	_
		40 mL vial (with septum, 72 pcs.) 038-00158-01	0	0	-
	OCT-L*1 8-port 9 638-93196-11		0	0	See page 12. Up to two OCT-L units can be connected. Only one can be connected when the POC kit is used.
	TNM-L TN unit 638-91108		0	0	See page 13.
	SSM-5000A solid 638-93102-41/-4	sample combustion unit 2	0	0	See page 13.
Special Accessories	Carrier gas purit 638-41447-04	fication kit	_	0	Carbon dioxide, hydrocarbons and other carbon-containing compounds are removed from compressed air and other pressurized gases, so that they can be used as carrier gas.
	Nitrogen carrier 638-42054-02	gas kit	0	0	High-purity nitrogen gas (min. 1 ppm of each CO, CO ₂ and HC) can be used as the carrier gas. When this option is used, the measurement range for both TC and IC expands from the conventional range (0 to $500 \ \mu g/L$) to 0 to 100 mg/L. When using TNM-L, this kit cannot be used.
	Manual injection 638-93149-03	n kit	0	_	Samples can be injected manually using a micro syringe. Gas samples and aqueous samples can be injected. TC and CO ₂ measurements in gas samples can be performed.
	POC measurement kit For TOC-LCRNCSN: 638-42101-01 For TOC-LCPHICSH: 638-42101-02		0	0	This kit enables measurement of the volatile organic carbon (POC) driven from the sample during the sparging process at room tempera- ture.
	Cell switching valve set 638-56239		0	0	This option for the SSM-5000A enables high-sensitivity measurement of solid samples.
	Magnetic stirrer For 24 mL vial: 638-67099-01 For 40 mL vial: 638-67100-01		0	0	This option for the ASI-L enables agitation of 24 ml and 40 ml via samples. (If 24 mL vials are used, vials No. 1 to No. 85 of the 93 tota vials can be stirred.)
	Suspended sample kit 638-41586		0	0	This kit changes the sample flow line diameter from 0.5 mm to 0.8 mm enabling the injection of larger suspended substances into the combus- tion tubes. (Parts for ASI-L are not included.)
	Suspended sample kit, with ASI parts 638-93151-04		0	0	ASI-L flow line parts are added to the suspended sample kit.
	External spargin 638-77183	External sparging kit 638-77183		0	Sparging can be performed with any sample container.
	External spargin 638-77183-01	External sparging kit, with ASI parts 638-77183-01		0	Sparging can be performed inside ASI-L vials.
	Kit for small san 638-59328	Kit for small sample volumes 638-59328		_	This kit enables the measurement of smaller volumes of samples. Example of sample consumption: Standard specifications: 8 ml/3 measure ments → Using this kit: 5 ml/3 measurements. However, there are som performance limits such as maximum sensitivity range is about 0-1 mg/L maximum measuring range decreases, ASI-L and external sparging kit need to measure NPOC automatically.
	B-type halogen : 638-52572-03	scrubber	0	0	This kit effectively removes corrosive gases produced when measuring samples containing salts, thereby easing NDIR cell degradation.
	High-salt sample For TOC-LCPN/CSN: For TOC-LCPH/CSH:		0	0	When measuring samples containing salts, this kit extends the lifetime of combustion tubes and catalysts, reducing maintenance frequency. I enables seawater measurement approx. 2,500 times by injecting 40 μ L (It's not a guaranteed value.)
	Air supply pipe s 638-41204	set	0	0	Includes a 20 m carrier gas pipe.

*1: Select either ASI-L or OCT-L. They cannot be used simultaneously.

Specifications

TOC-L Series Total Organic Carbon Analyzer

Items	High-Sensit	ivity Model	Standard Model		
Model	TOC-LCPH	TOC-Lcsh	TOC-LCPN	TOC-L _{CSN}	
Measurement Method	680 °	C combustion catalytic oxidation – nor	-dispersive infrared detection (NDIR) method		
Operation Method	PC-controlled Standalone *PC control available		PC-controlled	Standalone *PC control available	
Measured Items	TC, IC, TOC (= TC-IC)	, NPOC (TOC measurement via acidific	ation and sparging) *Option: POC, TOC	(= NPOC + POC), TN	
Applicable Samples		Aqueous (optiona	l solid/gas samples)		
Measurement Range			TC: 0 to 30,000 mg/L IC: 0 to 3,000 mg/L (Option) TN: 0 to 10,000 mg/L POC: 0 to 500 mg/L		
Detection Limit	TC, IC: 4 μg/	L, TN: 5 μg/L	TC: 50 μg/L, IC: 4	4 μg/L, TN: 20 μg/L	
Reproducibility	TC, IC, NPOC: CV 1.5 ° (Optional TN: CV 3.0 %	% max. or ±4 μg/L max ώ max. or ±5 μg/L max)		max, IC: CV 1.5 % max. or ±4 μg/L max 6 max. or ±20 μg/L max)	
Measuring Time	TC: approx. 3 min, IC: approx. 3	min (Optional TN: approx. 4 min)	TC: approx. 3 min, IC: approx. 4	min (Optional TN: approx. 4 min)	
Sample Injection	Automatic sample injection using a syringe pump and slide type injection mechanism				
Sample Injection Volume	10 to 2,000	μL variable	TC: 10 to 150 μ L variable, IC: 10 to 4,500 μ L variable		
IC Removal		Automatic addition	of acid and sparging		
Sample Dilution	Dilution rate of 2× to 50× (a	utomatic sample dilution by syringe pum	p), dilution accuracy: ± 2 % max. (2× to 20	0×), ±5 % max. (21× to 50×)	
Display and Operations	Operated by PC	Operation by color LCD screen and keyboard *Operation by PC is also possible	Operated by PC	Operation by color LCD screen and keyboard *Operation by PC is also possible	
External Memory (Standalone Type)	—	USB flash memory used	_	USB flash memory used	
Printer (Standalone Type)		Portable thermal printer and	d PC USB printer can be used		
Carrier Gas	High-purity air (CO, CO₂, HC content: Each 1 ppm max., dew point: -50 °C max.) Supply pressure: 200±10 kPa (Additional use of optional carrier gas regulator: 300 to 600 kPa) Optional use of nitrogen gas (not possible in the TN measurement). With the standard model, optional use of pressurized gas.				
Gas Consumption	150 mL/min (230 to 250 (Variable		230 mL/min (A separate 100 mL/min is required for sparging with ASI-L. (variable flow rate))		
Power Supply		100 to 240 V AC, 600 VA (Per	mitted range: 90 to 264 V AC)		
Applicable Regulations		(ĴE		
Ambient Temperature Range		5 to	35 °C		
Dimensions	W340 × D6	60 × H480 mm (Excluding protrusions.	For details, see the External Dimension	ns Diagram.)	
Weight		Approx	k. 35 kg		

ASI-L Autosampler

Vial Types	Select from three types: 9 mL, 24 mL, 40 mL
Number of Vials	9 mL: 93, 24 mL: 93, 40 mL: 68
Vial Septum	With dedicated septum (excluding 9 mL vials)
Sample Sparging	Possible (The optional external sparging kit is required.)
Dimensions	W370 × D540 × H490 mm (excluding protrusions)
Weight	Approx. 14 kg

OCT-L 8-Port Sampler

Number of OCT-L Units Connected	Up to 2 OCT-L units for a single TOC-L
Vial Types	Any sample container can be used
Number of Vials	8 for a single OCT-L 16 for dual OCT-L
Sample Sparging	No sparging with OCT-L; sparging is done in the TOC-L syringe
Dimensions	W245 × D245 × H440 mm (excluding protrusions)
Weight	Approx. 3.5 kg

Measurement Method	Chemiluminescence
Measured Items	TN (total nitrogen)
Measurement Range	0 to 10,000 mg/L
Detection Limit	5 μg/L (CPH, CSH) 20 μg/L (CPN, CSN)
Reproducibility	CV 3 % max.
Measuring Time	Approx. 4 min
Ozone Source Gas	Air (compressed air or housing air) 500 mL/min
Dimensions	W270 × D240 × H160 mm (excluding protrusions)
Weight	Approx. 6 kg

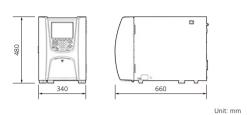
TNM-L TN (Total Nitrogen) Unit SSM-5000A Solid Sample Combustion Unit

	ind sample combastion orne
TC Oxidation Method	Combustion catalytic oxidation (TC furnace temperature: 900 °C)
IC Reaction Method	Acidification (IC furnace temperature: 200 °C)
Measured Items	TC, IC, TOC
Measurement Range	 TC: 0.1 to 30 mg carbon TC: (1 to 20 μg carbon in high-sensitivity measurement) IC: 0.1 to 20 mg carbon
Maximum Sample Amount	1 g (aqueous content: < 0.5 g)
Measuring Time	Normally 5 to 6 minutes
Carrier Gas	99.9 % O2 at 500 mL/min High-purity O2 gas is required for high-sensitivity measurement.
Power Requirements	100 to 127 or 220 to 240 V AC as ordered, 700 VA
Dimensions	W450 × D656 × H290 mm
Weight	Approx. 30 kg

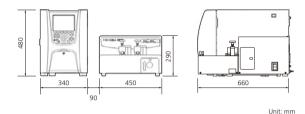


External Dimensions Diagrams

TOC-L



TOC-L + SSM-5000A

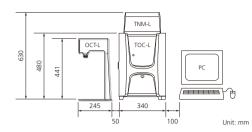


Related Products

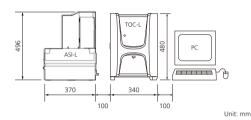
TOC-Vw Wet Oxidation/NDIR Method

- Wet oxidation/NDIR TOC analyzer, offering truly impressive ultrapure water measurements.
- Designed with a focus on high sensitivity, oxidation performance, and low blanks.





TOC-L + ASI-L + PC



- ON-LINE TOC-VCSH Combustion Catalytic Oxidation/NDIR Method Online Model
 - TOC analyzer, featuring 680 °C combustion catalytic oxidation/NDIR methods and continuous online measurements.
 - Enables automated, high-sensitivity monitoring of pure water and tap water, with minimal maintenance. A pharmaceutical water control program is also available.

►

🕀 SHIMADZU

Shimadzu Corporation

Company names, product/service names and logos used in this publication are trademarks and trade names of Shimadzu Corporation or its affiliates, whether or not they are used with trademark symbol "TM" or "の". Third-party trademarks and trade names may be used in this publication to refer to either the entities or their products/services. Shimadzu disclaims any proprietary interest in trademarks and trade names other than its own.

For Research Use Only. Not for use in diagnostic procedures. The contents of this publication are provided to you "as is" without warranty of any kind, and are subject to change without notice. Shimadzu does not assume any responsibility or liability for any damage, whether direct or indirect, relating to the use of this publication.

> © Shimadzu Corporation, 2013 Printed in Japan 3655-04309-30A-IK